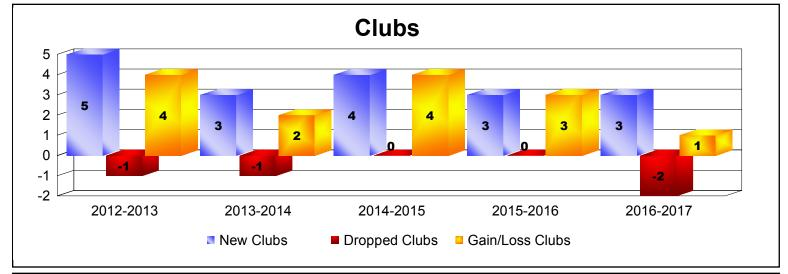
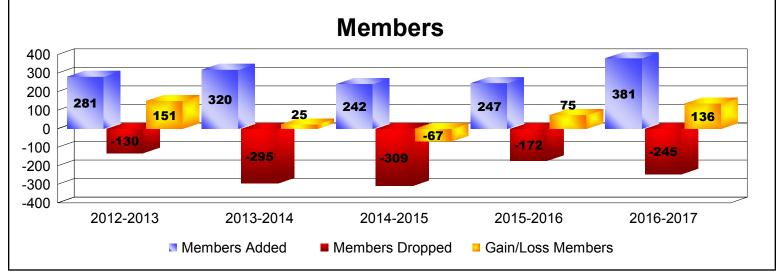
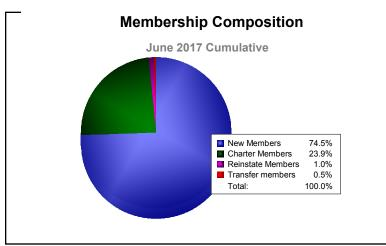
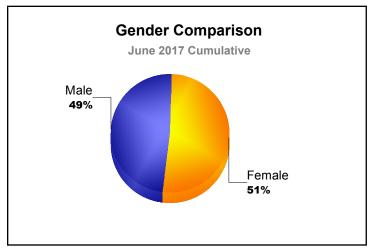
District M 1 As of June 2017 Cumulative

Year	New Clubs	Dropped Clubs	Gain/ Loss Clubs	New Members	Charter Members	Reinstate Members	Transfer Members	Total Member Added	Total Members Dropped	Gain/ Loss Members
2012-2013	5	-1	4	162	116	3	0	281	-130	151
2013-2014	3	-1	2	220	84	14	2	320	-295	25
2014-2015	4	0	4	119	117	4	2	242	-309	-67
2015-2016	3	0	3	169	74	4	0	247	-172	75
2016-2017	3	-2	1	284	91	4	2	381	-245	136
Average	4	-1	3	191	96	6	1	294	-230	64









MBR0065 Page 1 of 1 7/21/2017 12:53:13PM